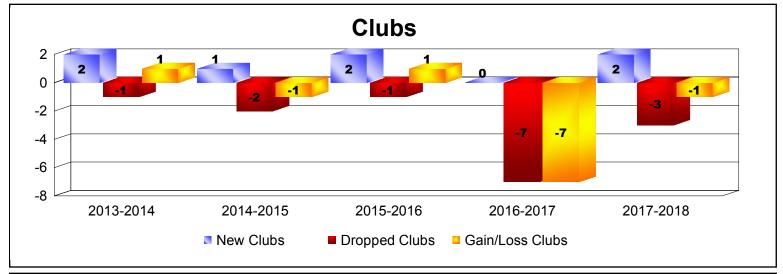
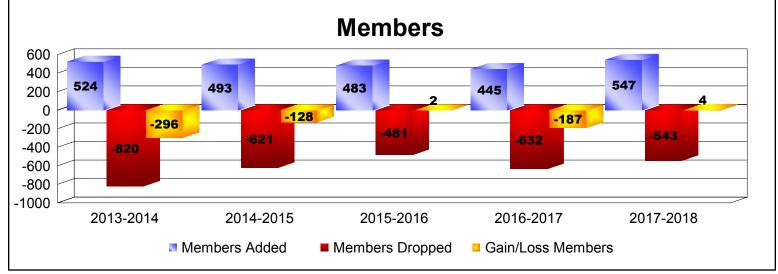
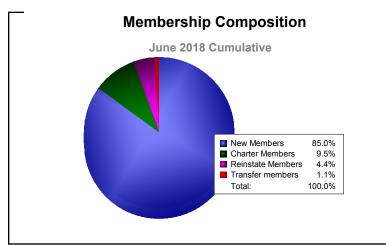
District 356 F

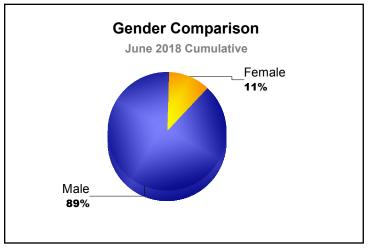
As of June 2018 Cumulative

Year	New Clubs	Dropped Clubs	Gain/ Loss Clubs	New Members	Charter Members	Reinstate Members	Transfer Members	Total Member Added	Total Members Dropped	Gain/ Loss Members
2013-2014	2	-1	1	463	52	9	0	524	-820	-296
2014-2015	1	-2	-1	442	33	13	5	493	-621	-128
2015-2016	2	-1	1	423	41	13	6	483	-481	2
2016-2017	0	-7	-7	424	6	15	0	445	-632	-187
2017-2018	2	-3	-1	465	52	24	6	547	-543	4
Average	1	-3	-1	443	37	15	3	498	-619	-121









MBR0065 Page 1 of 1 8/27/2018 9:24:48AM